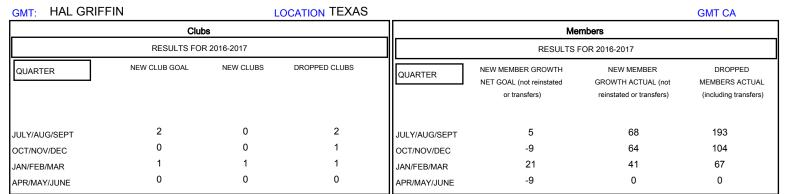


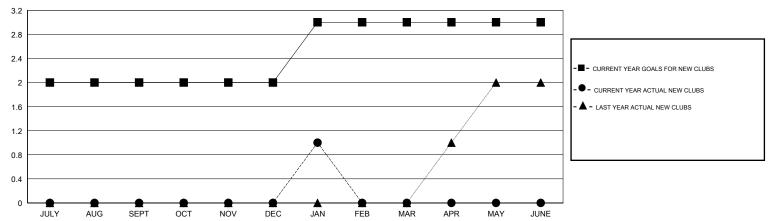
## MONTHLY MEMBERSHIP PROGRESS REPORT

## District 2 E2

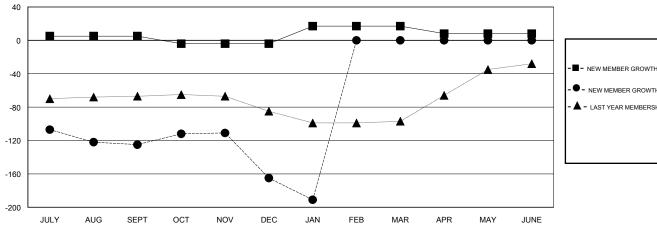
Results as of: 1/31/2017



## GOALS AND ACTUAL NEW CLUBS CUMULATIVE



## GOALS AND ACTUAL MEMBERS CUMULATIVE



-■- NEW MEMBER GROWTH NET GOAL
- ● - NEW MEMBER GROWTH ACTUAL
- ▲ - LAST YEAR MEMBERSHIP ACTUAL

DROPPED CLUBS: 4	
DROPPED MEMBERS	
DECEASED	19
CLUB CANCELLED	15
OTHER	329
TOTAL	363

49 CLUBS OF 74 ADDED 1 OR MORE NEW MEMBERS	GENDER DISTRI MALE FEMALE	1,354 (65.03%) 728 (34.97%)

CLICK HERE FOR CUMULATIVE

MEMBERSHIP DATA

TOTAL FAMILY UNIT MEMBERS

332

FAMILY MEMBERS PAYING HALF
DUES